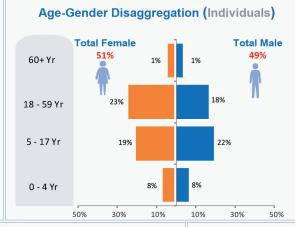
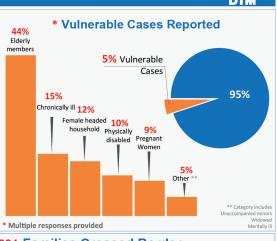
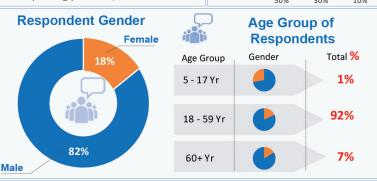
## Flow Monitoring - Spontaneous Returns of Undocumented Afghans from Pakistan 2nd - 8th July

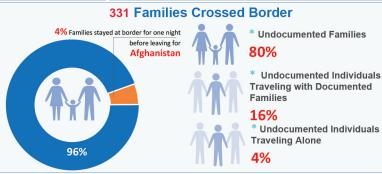


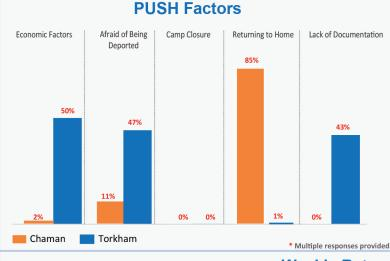


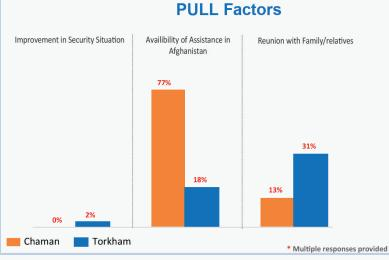




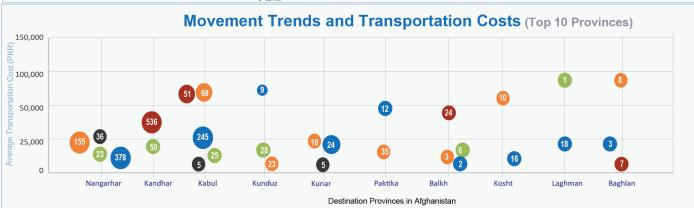






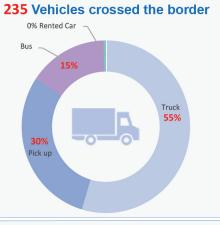


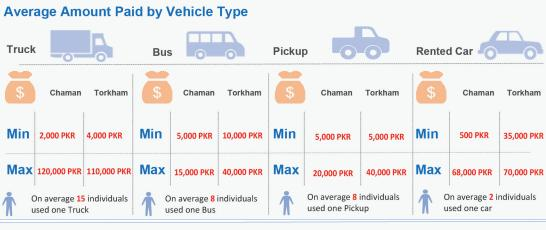




## Flow Monitoring - Spontaneous Returns of Undocumented Afghans from Pakistan 2nd - 8th July







## \* % of Households travelling with assets to Afghanistan



Household Items **Torkham** or Personal Belonging 100%

Productive **Assets** 24%



Families Carrying Cash

Livestock

Tranportation

Chaman or Personal Belonging 100%

Household Items

Productive Assets **75%** 



**Families Carrying** Cash

Livestock 4%

Tranportation

Population Movement Trend for Spontaneous Returns of Undocumented Afghans from Pakistan Jawzjan Kunduz Balkh Badakhshan Takhar Baghlan **GILGIT BALTISTAN** Faryab Sar-e-Pul Panish 726 KPK AFGHANISTAN Kapis Ghor Momand Mansehra Wardak Nangarhai Abbotabac Daykundi Ghazni I.A.K Islamabad Hangu P.A.K Kohat Mirpur Chakw Paktika Uruzgan 47 Gujra Lakki Jehlum Hilmand Marwat Mandi Bahaudin Sargo Kandahar Bhakkar Okara 343 Quetta **PUNJAB** Multan SOUTHERN PAKISTAN 727 PAKISTAN 143 BALOCHISTAN SINDH BALOCHISTAN

Number of individuals

Legend

Province District International Boundary Return Movements to top 3 Provinces (Individuals) 1 - 100 101 - 1,000

1,001 - 3,000

Rahim Yar Khan

Concentration of Returnees 1 - 100 101-500 500 - 3,000